



Community Connector

AHRQ's Visualization of Community-Level Social Determinants of Health Challenge (SDoH)

Presented by Margaret Luo and Kelsey Skvoretz, Data Scientist

Health Program Improvement, Mathematica

Abstract Co-authors: Kelsey Skvoretz, Margaret Luo, and Alex Bohl



AHRQ Visualization Resources of Community-Level SDoH Challenge

Agency for Healthcare Research and Quality's (AHRQ's) Goal

"AHRQ seeks tools that support visualizing [SDoH and community service digital data sets] to enhance our research and analysis of community-level health services."

Mathematica's Goal

We sought to build a common definition of local SDoH and a way to identify communities with similar needs and demographics, particularly those that have had success in addressing social needs and improving health and well-being.





Community Connector Prototype

/ Geography

- Focus on Colorado

/ Health Outcomes

- Focus on obesity, diabetes, and kidney disease
 - Similar risk factors and preventive strategies²
 - Associated with higher health care costs/utilization³
 - o CDC⁴ and Colorado Department of Public Heath and Environment (DPHE)⁵ "Winnable Battles"

/ Functionality

- Outcome-agnostic county-level scores for six domains of SDoH⁶
- Identifies county matches with similar demographic and SDoH characteristics relevant to the health outcomes
- Displays distribution of health outcomes for all Colorado counties

/ AHRQ Visualization Resources of Community-Level (SDOH) Challenge Winner



3 https://www.ncbi.nlm.nih.gov/pmc/articles/PMC5119873/

4 https://www.cdc.gov/winnablebattles/index.html

5 https://www.healthcoloradorae.com/community/10-winnable-battles/

6 https://www.kff.org/disparities-policy/issue-brief/beyond-health-care-the-role-of-social-determinants-in-promoting-health-and-health-equity/

Mathematica




Target Audience

- / Local government and public health officials
- / State and federal regulators and policymakers
- / Individual researchers
- / Health care payers, care delivery organizations, and community-based organizations







Data Overview

Demographics		
Age		
Race		
Income		
Gender		
Population density		
Language		
Family life		
Education		
Employment		
Medicare population		

Social Determinants of Health*					
Spending 50%+ on housing	Annual job growth				
Air quality/pollution	Household income				
State gov't budget allocations	% free/reduced-price lunch				
% households with limited plumbing	% unemployed				
% driving deaths due to alcohol	Median rent-to-income ratio				
% long commute, lone drivers	% overcrowded housing				
% food insecure	Teen birth rate				
Walkability	Violent crime rate				
Violent crime rate	% high school education				
% physically inactive	% low literacy				
Rate of social club membership	High school graduation rate				
Teen birth rate	GINI inequality index				
# hospitals, mental health providers, and physicians per capita	Self-reported mental health				
% uninsured	Preventable hospital admission rate				

Outcomes				
% overweight adults				
Obesity prevalence				
5-year change in obesity				
Diabetes prevalence				
Diabetes incidence				
5-year change in diabetes prevalence				
5-year change in diabetes incidence				
% diabetes in Medicare				
Diabetes hospitalization rate				
Medicare diabetes spending				
% chronic kidney disease (CKD) in Medicare				
Medicare CKD spending				



Methodology Overview

- / SDoH scores
 - Domains of SDoH
 - Variable selection across the domains
- / County similarity selection
- / Health outcomes variability





Methodology: Six SDoH Domains

Economic Stability	Neighborhood and Physical Environment	Education	Food	Community and Social Context	Health Care System
Employment Income Expenses Debt Medical bills Support	Housing Transportation Safety Parks Playgrounds Walkability Zip code / geography	Literacy Language Early childhood education Vocational training Higher education	Hunger Access to healthy options	Social integration Support systems Community engagement Discrimination Stress	Health coverage Provider availability Provider linguistic and cultural competency Quality of care

Health Outcomes

Mortality, Morbidity, Life Expectancy, Health Care Expenditures, Health Status, Functional Limitations

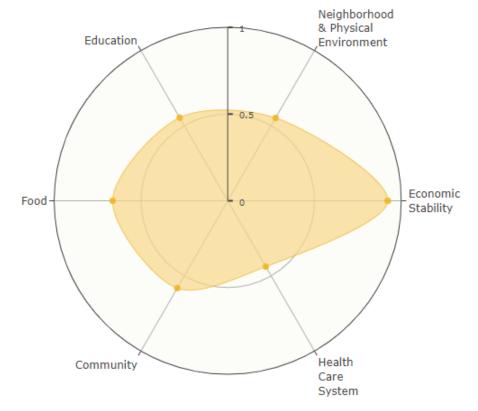






Methodology: SDoH Scores

- / Variable selection
 - Sparse Principal Component Analysis⁷
 - Research and literature
 - Examining variables' correlations with the health outcomes
- / Assigned a direction of association to each of the selected variables to health outcomes
- / Scores are a weighted average of normalized variables
- SDoH scores in other categories adjusted by Economic Stability score to account for strong covariance
- SDoH score on zero (worst) to one (best) scale



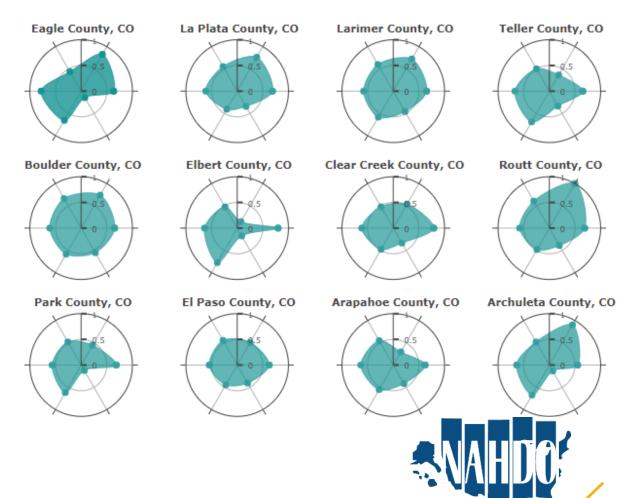




Methodology: Identifying Similar Counties

/ Identify modifiable versus non-modifiable SDoH variables

- Based on literature and intervention feasibility
- Example modifiable variables: county budget, percent spent on health
- Example non-modifiable variables: population, percent rural





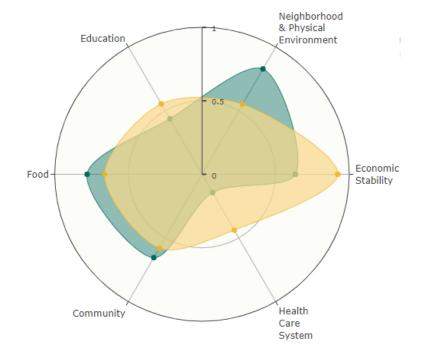
Methodology: Identifying Similar Counties

Lasso regression model:

 $y_i = \alpha + \beta * X_i + \gamma * nonmodifiableSDoH_i + \theta * modifiableSDoH_i + \epsilon_i$

where y_i is a health outcome for county i and X_i are their demographic

characteristics

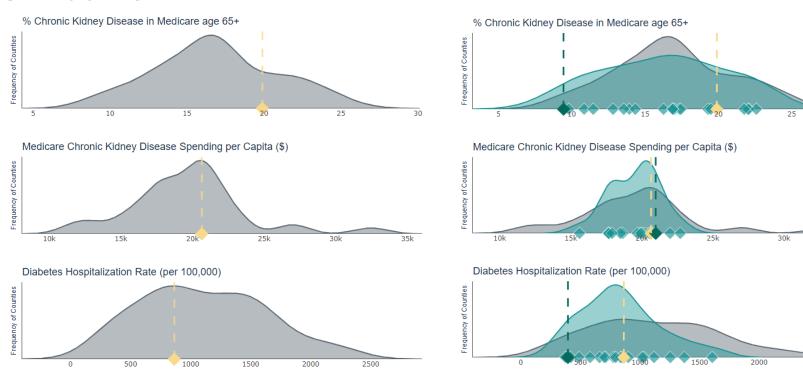






Methodology: Outcomes Variability

Present outcomes data from matched counties as distribution













- / Vast heterogeneity across community needs and outcomes
- / Assessed usability of the Community Connector and incorporated feedback from a variety of stakeholders into the prototype
- / Prototype scalability
- / User experience and interactivity





Acknowledgments

/ Data scientists:

- Kelsey Skvoretz
- Margaret Luo
- Evelyn Cody
- Addison Larson
- Emma Pendl-Robinson

/ Technical advisors:

- Aaron White
- George Gallo

/ Researchers:

- Keri Calkins
- Ravi Goyal
- Alex Bohl

/ Designers:

- Elena Saavedra Jimenez
- Stephanie Tuerk





Contact:

Kelsey Skvoretz - KSkvoretz@mathematica-mpr.com Margaret Luo - MLuo@mathematica-mpr.com

